



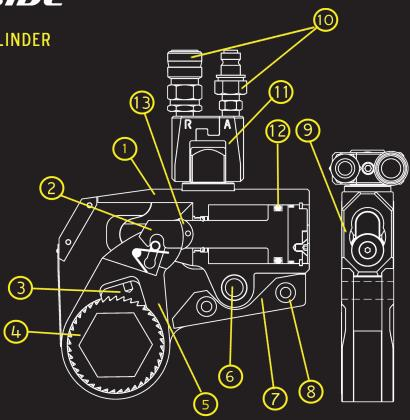
U LOW PROFILE TOROUE


TXU THE WRENCH WITH A TWIST

NOT ONLY IS THE WRENCH ITSELF ROTATABLE AROUND EVERY APPLICATION ... SO IS THE UNI-SWIVEL. WE RE-WROTE THE BOOK WITH THE TXU WHEN IT COMES TO BEING THE MOST VERSATILE LIMITED CLEARANCE HYDRAULIC WRENCH. EVERY COMPONENT IS ENGINEERED FOR HIGH-TORQUE PERFORMANCE AND DURABILITY TO DELIVER JOB-SITE RESULTS ACCURATELY AND ON SCHEDULE. THE TXU IS THE ONLY TOOL IN THE JOB BOX THAT WILL GIVE YOU FREEDOM WHEN FACED WITH LIMITATIONS.

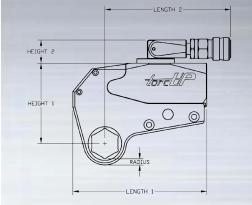
THE POWER INSIDE

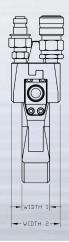
- 1. PATENTED "PEANUT-SHAPED" CYLINDER
- **2. ENGAGEMENT ROD**
- 3. NEVER-LOCK DRIVE PAWL
- 4. MULTI-TOOTH RATCHET
- 5. ONE PIECE DRIVE PLATE
- 6. LINK PIN
- 7. IN-LINE REACTION PAD
- **8 STEEL ALIGNMENT PIN**
- 9. COMPLETELY FLAT DESIGN
- **10. QUICK CONNECT COUPLERS**
- 11. 180° X 360° UNI-SWIVEL
- **12. PROPRIETARY PISTON SEAL**
- **13. SLIDER PREVENTS WEAR OF PISTON**






POWER ENGINEERED





MODEL NUMBER	TXU-2	TXU-4	TXU-8	TXU-16
MIN. TORQUE (ft/lbs)	192	395	830	1560
MAX. TORQUE (ft/lbs)	1928	3950	8630	16600
MIN. TORQUE (nm)	260	535	1125	2115
MAX. TORQUE (nm)	2614	5355	11699	22503
CYLINDER WEIGHT (lbs)	4.0	6.9	12.5	16
CYLINDER WEIGHT (kg)	1.8	3.1	5.7	7.3
LINK WEIGHT FROM (Ibs)	2.4	5.4	11.9	21.0
LINK WEIGHT TO (lbs)	3.5	7.6	14.5	28.0
LINK WEIGHT FROM (kgs)	1.0	2.4	5.5	9.5
LINK WEIGHT TO (kgs)	1.5	3.4	6.5	13.0
LENGTH 1 (in)	6.45	7.87	10.18	12.93
LENGTH 1 (mm)	163.8	199.9	258.6	328.4
LENGTH 2 (in)	5.99	6.58	10.18	8.2
LENGTH 2 (mm)	152.4	167.1	258.6	208.2
WIDTH 1 (in)	1.25	1.63	2.05	2.5
WIDTH 1 (mm)	31.8	41.4	52.1	63.5
WIDTH 2 (in)	2.19	2.26	2.26	2.26
WIDTH 2 (mm)	55.6	57.4	57.4	57.4
RADIUS (in)	0.36	0.46	0.54	0.65
RADIUS (mm)	9.1	11.7	13.7	16.5
HEIGHT 1 (in)	3.39	4.93	6.18	7.58
HEIGHT 1 (mm)	86.3	125.2	157	192.5
HEIGHT 2 (in)	1.11	1.3	1.3	1.3
HEIGHT 2 (mm)	28.2	33.0	33.0	33.0
HEX RANGE FROM	3/4"/19mm	1″/27mm	1 7/8"/49mm	2 3/16"/55mm
HEX RANGE TO	2 9/16"/65mm	3 1/8"/80mm	4 5/8"/120mm	5 5/16"/135mm



SERI LOW HYD

SERIES UNI-SWIVELADAPT - IN CONFINED AREASLOW PROFILEADJUST - AROUND 360 DEGREESHYDRAULIC TORQUE WRENCHANTICIPATE - ALL POSITIONAL OBSTRUCTIONS



TorcUP products are subject to continual development and TorcUP reserves the right to make changes to the specifications and design of their products without prior notice. All rights are reserved. Reproduction in whole or in part without permission of TorcUP Inc. is prohibited.